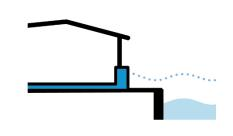
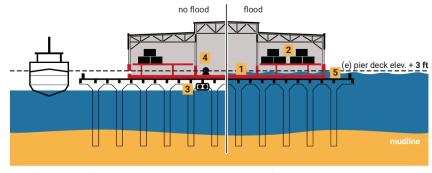
# **Wet Floodproofing**

**Flood Adaptation Measure** 

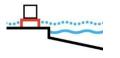


#### PHYSICAL INFRASTRUCTURE





#### **SHORELINE LOCATION:**



Asset Specific

Wet-floodproofing scheme on pier shed. ©Port of San Francisco

- **1.** Materials below base flood elevation (construction and finish) should be resistant to flood damage.
- 2. Install raised platforms for valuable contents.
- 3. Protect in place or relocate utilities.
- **4.** Re-grade surfaces, install pumps and sump pit to evacuate water after flood event.
- 5. Flood openings to equalize hydrostatic pressure.

**DESIGN LIFE**N/A

ADAPTABILITY N/A IMPACT ON THE WATERFRONT
Living with Water

....

**CONSTRUCTION COST** 

TBD

## **COASTAL FLOOD HAZARDS MITIGATED:**

Sea Level Rise





Groundwater



Waves



MEASURES COMPATIBILITY:		<b>ECOSYSTEM SERVICES:</b> Measure may affect these shoreline values			
Flood	Seismic	_	_	_	_
All	All	Aquatic Habitat	Terrestrial Habitat	Water Quality	Carbon Storage
		_	_	_	_

#### **DESCRIPTION:**

The space below the design flood elevation is constructed with flood-damage resistant materials in combination with flood vents to allow water to enter the structure and allow hydrostatic pressures to equalize. The enclosed space is built with flood damage resistant materials that do not need to be replaced if flooded, including pressure-treated plywood, concrete, and cement board. Flood vents are installed in the walls of the enclosure to let flood waters enter and leave by gravity, which allows forces on either side of the structure's walls to equalize. This prevents the structure and foundation from collapsing in the event of a flood.





# **Wet Floodproofing**

**Flood Adaptation Measure** 



#### **CONSIDERATIONS:**

- Provides asset scale protection only.
- Operations and maintenance obligations and costs must be considered in life cycle analysis.

#### **ADVANTAGES:**

- Wet floodproofing is generally less expensive than dry floodproofing.
- Wet floodproofing, unlike dry floodproofing, does not rely on advanced planning or preparation.
- Allows internal and external hydrostatic pressures to equalize, lessening the loads on walls and floors.

#### **DISADVANTAGES:**

- Extensive cleanup may be necessary if the structure becomes wet inside and possibly contaminated by sewage, chemicals, and other materials borne by floodwaters.
- Pumping floodwaters out too soon after a flood may lead to structural damage.
- Periodic maintenance may be required.
- Does not minimize the potential damage from high-velocity flood flow and wave action.

# CONSTRUCTION IMPACTS TO THE PUBLIC:

• Site-specific construction closures would be required.

# SEA LEVEL RISE ADAPTATION OPPORTUNITIES:

 May be a supplement to other measures, limited effectiveness for long-term sea level rise.

#### **CASE STUDIES:**

New York City

#### **DESIGN OPPORTUNITIES:**

Ecological Enhancements	Urban Design	Form	
• N/A	• N/A	• N/A	

### **INSTALLATION AND CONSTRUCTABILITY CONSIDERATIONS:**

- If the duration of the flood is longer than 1 day, wet floodproofing is not a reasonable approach to protecting a structure.
- Flood vents must be engineered to comply with energy code requirements for the building envelope.
- If basement utilities cannot be relocated to a higher level, they can be protected by being placed in a watertight room or enclosure made of impermeable material such as concrete.

### **OPERATION AND MAINTENANCE CONSIDERATIONS:**

- Wet floodproofed spaces require extensive cleaning and/or replacement of finishes following flooding, and may present exposure to sewage, chemical, or other hazardous materials in floodwaters.
- Annual maintenance of wet proofing equipment is required to ensure proper performance.



