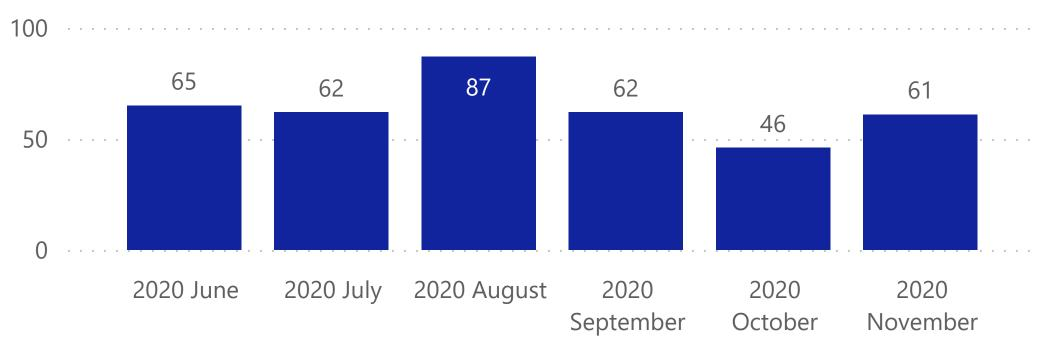
Police Incidents within the Safety Zone

The data shown below is public police incident data from the Open Data Portal here: https://data.sfgov.org/Public-Safety/Police-Department-Incident-Reports-2018-to-Present/wg3w-h783. Incidents within the Safety Zone (shown at the right) are presented below.

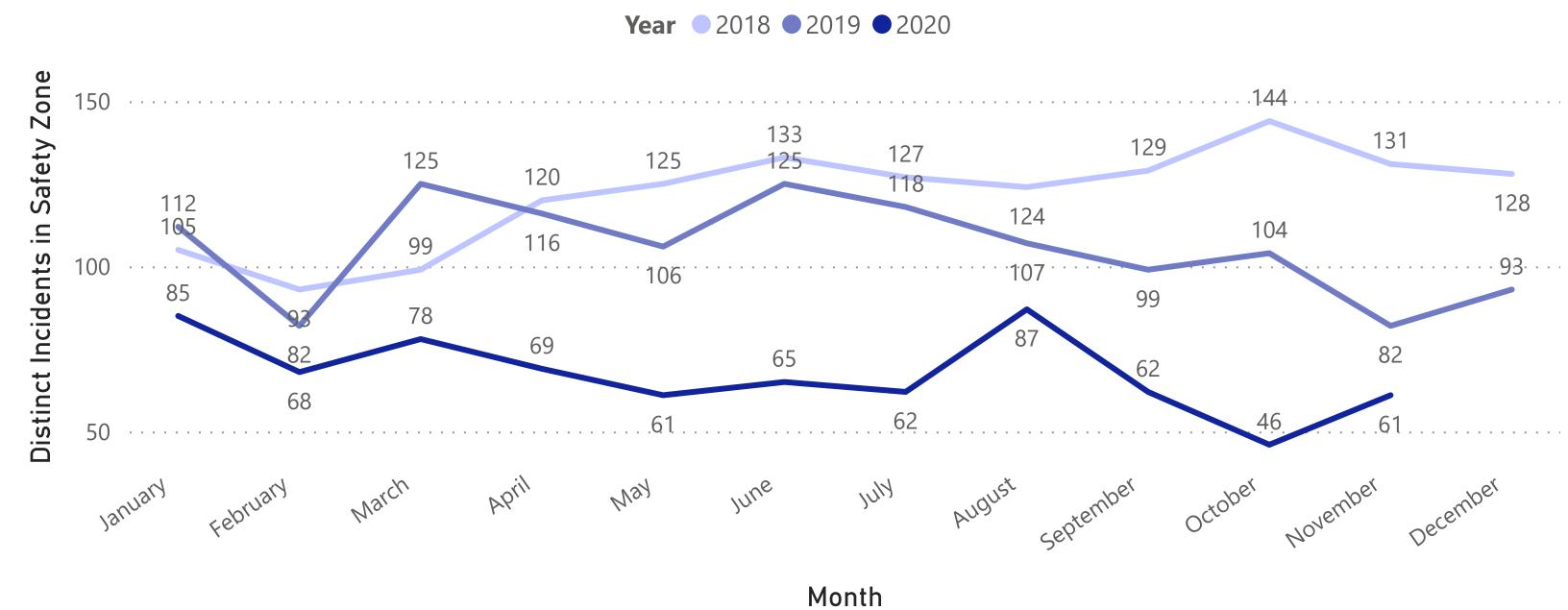
Note: Data was last updated on 12/11/2020, and data is only shown through the last complete month. Counts for previous months may increase in future reporting, as additional incidents may be added to the database.

Distinct Incidents in Safety Zone in Last Six Months

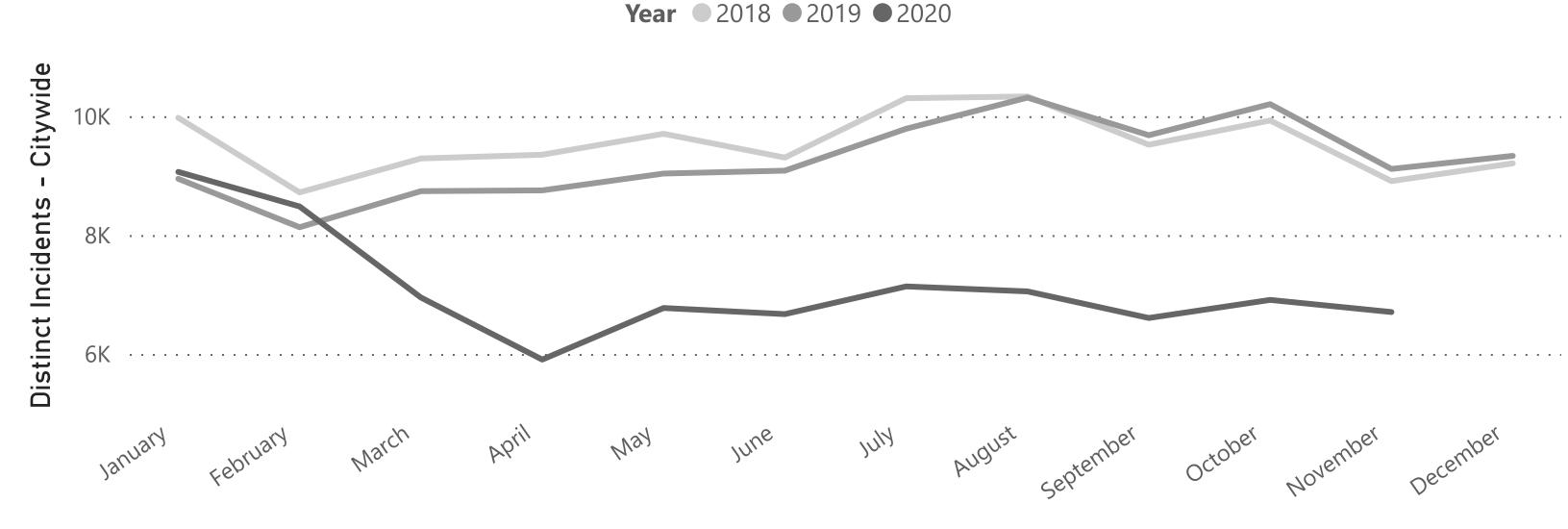




Distinct Incidents in Safety Zone by Month and Year



Distinct Incidents - Citywide by Month and Year



Police Incidents in November 2020

Incident Category	Distinct Incidents in Safety Zone	Distinct Incidents - Citywide
Larceny Theft	23	2,198
Malicious Mischief	11	613
Burglary	7	647
Fraud	6	148
Non-Criminal	6	502
Motor Vehicle Theft	4	688
Lost Property	3	148
Other Miscellaneous	3	580
Recovered Vehicle	2	516
Offences Against The Family And Children	1	177
Other	1	92
Other Offenses	1	114
Suspicious Occ	1	192
Vandalism	1	36
Warrant	1	234
		10
Arson		32
Assault		478
Case Closure		53
Courtesy Report		12
Disorderly Conduct		103
Drug Offense		84
Drug Violation		1
Embezzlement		2
Family Offense		7
Fire Report		17
		18
Forgery And Counterfeiting Miscellaneous Investigation		4
5		73
Missing Person Motor Vehicle Theft?		139
Prostitution		2
Rape		202
Robbery		202
Sex Offense		15
Stolen Property		54
Suicide		
Traffic Collision		16
Traffic Violation Arrest		93
Vehicle Impounded		8
Vehicle Misplaced		1
Weapons Carrying Etc		32
Weapons Offense		73
Total	61	6,705



Additional notes: Data provided are distinct incident report counts for the timeframe and geography requested, as aggregated through the publically available incident reports dataset housed by DataSF (link below.) This dataset applies a geo-anonymization technique that places all incidents at a nearest intersection, therefore additional incidents from up to 1 block outside of the noted geographic boundaries may be included in this data. Certain confidential incident reports (for example, restraining order violations, child abuse, and others) may not be included in the data set to protect victims from re-identification. Juvenile data is not included in this dataset per W&I Code Sec 827. Further dataset documentation can be found here: https://bit.ly/2x7Ta2P

Data Source: https://data.sfgov.org/Public-Safety/Police-Department-Incident-Reports-2018-to-Present/wg3w-h783